

YELLOW JACKET® HOSES — there's one for every job with the name you know, the performance you want.

If you don't see the YELLOW JACKET brand name you're not getting the genuine item.

Other manufacturers say that "their hoses are as good as a YELLOW JACKET hose" – which is fine because it makes us the standard of comparison.

The original 1/4" Yellow Jacket hose introduced in 1949 was widely accepted by industry professionals for all-weather flexibility and dependability.

With ongoing improvements throughout the years the original design is still hard at work. Among the many improveHigh volume flow pattern

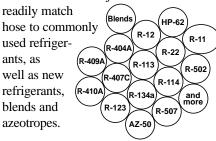
ments is the **Adjust- A-Valve-Opener**[™]. With this patented valve core depressor, you easily open all troublesome out-of-tolerance Schrader valves. Simply adjust height

with needle nose pliers. Use again and again. Replacement is convenient.

Hoses matched to the job and the refrigerant for reliability.

With the wide range of YELLOW JACKET

hoses – from premium 1/4" charging with permeation resistance to 3/4" heavy duty charging, stainless steel, and more – you can have just the right hose construction for the job. You can more

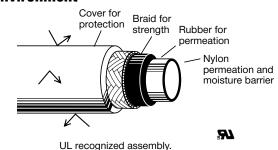


An extensive line for most commonly used refrigerants.

YELLOW JACKET PLUS II™ 1/4" CHARGING HOSES for the environment

YELLOW JACKET *Plus II* Hoses give you the proven performance benefits of the original line, plus multi-laminate construction with double barrier protection for CFC, HCFC and HFC control and system performance.

- **1. Nylon permeation barrier** meets SAE requirements J2196.
- **2. Moisture barrier** provides maximum resistance to moisture migration which contaminates expensive refrigerants.



*Technical paper available on www.yellowjacket.com

Hose safety inspection -

Inspect your hoses on a regular basis. If your hoses are more than 5 years old, we recommend that you replace them.

Since 1964, 1/4" YELLOW JACKET Charging Hoses have "year of

manufacture" coded on the rim of the nut. A series of dots, I's, X's, O's or A's

following YELLOW JACKET indicates the years as follows:

| 6 | 1964 | 6 000000 | 1983 | 6 AAAAAA | 1989 | 6 BBBBBB | 1995 | 6 CCCCCC 2 | 2001 |
|----------|------|----------|------|----------|------|----------|------|------------|------|
| 1. | 1970 | 5 00000 | 1984 | 5 AAAAA | 1990 | 5 BBBBB | 1996 | | |
| 6 IIIII | 1971 | 4 0000 | 1985 | 4 AAAA | 1991 | 4 BBBB | 1997 | | |
| 11 | 1976 | 3 000 | 1986 | 3 AAA | 1992 | 3 BBB | 1998 | | |
| 6 XXXXXX | 1977 | 2 00 | 1987 | 2 AA | 1993 | 2 BB | 1999 | | |
| 1 X | 1982 | 10 | 1988 | 1 A | 1994 | 1 B | 2000 | | |

The latest advances -

- All Yellow Jacket 1/4" Plus II colored hose assemblies are now fully UL recognized assemblies (File SA9737). That's not only the hose but the whole assembly, including SealRight™ low loss fittings and ball valves.
- YELLOW JACKET 3/8" standard hose is now Plus II construction available in red, blue and yellow.
- New compact 1/4" ball valve for tight spaces where a low loss fitting is needed. UL recognized.

| HOSE LOCATOR | | | | | | | | | |
|--|--------|------|------|------|------|------|-------|--|--|
| Hose type | Pg. | 1/4" | 3/8" | 1/2" | 5/8" | 3/4" | Other | | |
| Premium charging | 25 | | | | | | | | |
| 3 Pak & 4 Pak | 25-27 | | | | | | | | |
| Plus II charging | 26-29 | | | | | | | | |
| 134a automotive | 29 | | | | | | | | |
| Standard charging | 27 | | | | | | | | |
| Heavy duty charging | 28, 29 | | | | | | | | |
| Heavy duty combination vacuum/charging | 28, 29 | | | | | | | | |
| Ammonia | 32 | | | | | | | | |
| Metal hose (page 30) is available from 1/4" to 3" MPT, sweat, flare. Teflon hose (page 31) from 1/4" to 3" MPT, flare. | | | | | | | | | |

NOTE: Hoses not rated for use with R-290 butane or R-600 propane.

YELLOW JACKET® PREMIUM 1/4" CHARGING HOSES



Features in addition to the individual hose inspection, full size brass nuts, adjustable valve opener, and other features and benefits on page 24 –

- 2500 psi minimum burst and 500 psi maximum working pressure mean a 5 to 1 safety factor.
- Specially formulated rubber tube resists most refrigerants and assures long work life.
- Blow-off groove channels refrigerant out of the front of the nut to help prevent spray back.
- Hose cover pin-pricked to resist bubbling and bursting.
- 6" to 100' lengths in yellow, red, blue, and white. Longer lengths are available.
- Brass or chrome fittings.

3 Paks & 4 Paks

- Each hose color-coded for your convenience.
- 1/4" straight x 1/4" 45° angle fitting.

| L. | Y - yellow | B - blue | W - white | R - red | | 3 - Pak | | 4 - Pak |
|------|---------------|---------------|---------------|---------------|----------|--------------|-----------|---------|
| 12" | 11012 HA12Y | 11212 HA12B | 11412 HA12W | 11612 HA12R | Y, B, | R, Y, | R, W, | R, Y, |
| 24" | 11024 HA24Y | 11224 HA24B | 11424 HA24W | 11624 HA24R | W* | В | В | B, W |
| 36" | 11036 HA36Y | 11236 HA36B | 11436 HA36W | 11636 HA36R | 11963 | 11983 | 11973 | 11943 |
| 48" | 11048 HA48Y | 11248 HA48B | 11448 HA48W | 11648 HA48R | 11964 | 11984 | 11874 | 11944 |
| 60" | 11060 HA60Y | 11260 HA60B | 11460 HA60W | 11660 HA60R | 11965 | 11985 | 11975 | 11945 |
| 72" | 11072 HA72Y | 11272 HA72B | 11472 HA72W | 11672 HA72R | 11966 | 11986 | 11976 | 11946 |
| 96" | 11096 HA96Y | 11296 HA96B | 11496 HA96W | 11696 HA96R | 11968 | 11988 | 11978 | - |
| 10' | 11110 HA120Y | 11310 HA120B | 11510 HA120W | 11710 HA120R | | | | |
| 12' | 11112 HA144Y | 11312 HA144B | 11512 HA144W | 11712 HA144R | | | | |
| 25' | 11125 HA300Y | 11325 HA300B | 11525 HA300W | 11725 HA300R | * Color- | coded: Y - | yellow; B | - blue; |
| 50' | 11150 HA600Y | 11350 HA600B | 11550 HA600W | 11750 HA600R | W - w | hite; R - re | ed | |
| 75' | 11175 HA900Y | 11375 HA900B | 11575 HA900W | 11775 HA900R | | | | |
| 100' | 11200 HA1200Y | 11399 HA1200B | 11599 HA1200W | 11799 HA1200R | | | | |

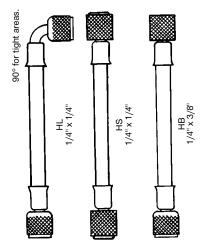
Hose with chrome plated fittings - longer lengths available

| | | 36" | 11930 Yellow | 11931 Blue | 11932 White | 11933 Red | Hose gaskets page 34. |
|--|--|-----|--------------|------------|-------------|-----------|-----------------------|
|--|--|-----|--------------|------------|-------------|-----------|-----------------------|

SPECIAL 1/4" PREMIUM CHARGING HOSES

YELLOW JACKET 1/4" yellow charging hoses with special fittings include straight, 3/8" and 90° fittings. Other colors are available.

| L. | 1/4" fl. x 1/4" 90° fl. | | 1/4" fl. x 1/4" fl. | | 1/4" fl. x 3/8" fl. | | |
|---|----------------------------|----------|------------------------|--------|------------------------|------|--|
| 36" | 12036 | HL36 | 13036 | HS36 | 14036 | HB36 | |
| 48" | 12048 | HL48 | 13048 | HS48 | 14048 | HB48 | |
| 60" | 12060 | HL60 | 13060 | HS60 | 14060 | HB60 | |
| 72" | 12072 | HL72 | 13072 | HS72 | 14072 | HB72 | |
| Longer lengths available. Please specify. | | | | | | | |
| S | See pag | e 34 for | hose ga | skets. | | | |



| FITTINGS AVAILABILITY FOR 1/4" PREMIUM AND PLUS II HOSES | | | | | | | |
|--|--|-----|---|--|--|--|--|
| Туре | | 45° | _ | | | | |
| 1/8" female flare | | | | | | | |
| 3/16" female flare | | | | | | | |
| 1/4" female flare | | | | | | | |
| 1/4" female SealRight | | | | | | | |
| 3/8" female flare | | | | | | | |
| 1/4" male flare | | | | | | | |
| 1/8" MPT | | | | | | | |
| 1/4" MPT | | | | | | | |
| 1/2" female Acme | | | | | | | |
| 14mm male | | | | | | | |
| Not all hose and fitting co | | | | | | | |

YELLOW JACKET® *PLUS II™* 1/4" CHARGING HOSES with double barrier protection



YELLOW JACKET *Plus II* Hoses have proven performance benefits of the original line, plus double barrier protection for CFC, HCFC and HFC (R-404A, R-134a, R-507, R-407C, R-410A, etc.).

- 1. Nylon permeation barrier meets UL requirements. 1/4" *Plus II* hose is UL 1963 recognized component for R-12, R-22, R-500, R-502, and R-134a.
- 2. **Moisture barrier** provides improved resistance to moisture migration which contaminates expensive refrigerant.

Other features include 4000 psi minimum burst and 800 psi maximum working pressure for a 5 to 1 safety factor.

Color-coded 3-Pak

Standard 1/4" fitting or 45° with SealRight fitting at one end.

| P | Plus II Hoses - standard 1/4" fittings | | | | | | | | |
|-------|--|-------|-------|---------|--|--|--|--|--|
| L. | Yellow | Blue | Red | 3 - Pak | | | | | |
| 12" | 21012 | 21212 | 21612 | _ | | | | | |
| 24" | 21024 | 21224 | 21624 | - | | | | | |
| 36" | 21036 | 21236 | 21636 | 21983 | | | | | |
| 48" | 21048 | 21248 | 21648 | 21984 | | | | | |
| 60" | 21060 | 21260 | 21660 | 21985 | | | | | |
| 72" | 21072 | 21272 | 21672 | 21986 | | | | | |
| 96" | 21096 | 21296 | 21696 | 21988 | | | | | |
| 10' | 21110 | 21310 | 21710 | - | | | | | |
| 12' | 21112 | 21312 | 21712 | - | | | | | |
| 25' | 21125 | 21325 | 21725 | _ | | | | | |
| 50' | 21150 | 21350 | 21750 | - | | | | | |
| 75' | 21175 | 21375 | 21775 | - | | | | | |
| 100' | 21200 | 21399 | 21799 | - | | | | | |
| Multi | Multi-length 3-Paks - 21982 two 36", one 60" 21981 two 36", one 72" | | | | | | | | |

UL recognized assemblies (File SA9737). Hoses with 5/16" service end for R-410A on page 48.

PLUS II HOSE with SealRight™ low loss anti-blow back fitting



- Low loss anti-blowback SealRight fitting immediately traps refrigerant in the hose when disconnected, helping meet non-venting regulations and prevent finger burns.
- 45° end for ease in tight areas.
- Gaskets resist deterioration from existing CFC's, plus new HFC refrigerants and oils.
- Available with SealRight fittings on both ends.
- New ball valve hose recommended for R-410A.

See page 94 for "C" Clip tool to disassemble end.

| | 45° SealRight fitting at one end | | | | | | | | |
|-------|---|-------|-------|---------|--|--|--|--|--|
| L. | Yellow | Blue | Red | 3 - Pak | | | | | |
| 12" | 22012 | 22212 | 22612 | _ | | | | | |
| 24" | 22024 | 22224 | 22624 | _ | | | | | |
| 36" | 22036 | 22236 | 22636 | 22983 | | | | | |
| 48" | 22048 | 22248 | 22648 | 22984 | | | | | |
| 60" | 22060 | 22260 | 22660 | 22985 | | | | | |
| 72" | 22072 | 22272 | 22672 | 22986 | | | | | |
| 96" | 22096 | 22296 | 22696 | 22988 | | | | | |
| 10' | 22110 | 22310 | 22710 | - | | | | | |
| 12' | 22112 | 22312 | 22712 | - | | | | | |
| 25' | 22125 | 22325 | 22725 | - | | | | | |
| 50' | 22150 | 22350 | 22750 | _ | | | | | |
| 75' | 22175 | 22375 | 22775 | _ | | | | | |
| 100' | 22200 | 22399 | 22799 | - | | | | | |
| Multi | Multi-length 3-Paks - 22982 two 36" one 60" | | | | | | | | |

Multi-length 3-Paks - 22982 two 36", one 60" 22981 two 36", one 72"

UL recognized assemblies (File SA9737).

9" FLEXFLOW™ AND LOW LOSS ADAPTER HOSES



Easy retrofit of existing *Plus II* hoses with ball valve capabilities. Flexible hose between valve and fitting for handling in tight areas.

| Compact Ball Valve Assemblies | | | | | | | | |
|-------------------------------|---------------------------------|-----------------|--|--|--|--|--|--|
| UPC# | Description | | | | | | | |
| 29001 | 1/4" yellow ball valve adapter | 2 77 | | | | | | |
| 29201 | 1/4" blue ball valve adapter | 3 77 | | | | | | |
| 29601 | 1/4" red ball valve adapter | 3 77 | | | | | | |
| 29980 | 3-pak: 29001, 29201, 29601 | 3 77 | | | | | | |
| 93842 | 1/4" compact ball valve - 3 Pak | | | | | | | |
| 93843 | 1/4" compact ball valve - 45° | | | | | | | |

Underwriters Laboratories Inc. Registered Component Mark.

| | FlexFlow [™] Assemblies | | | | | | | |
|-------|-----------------------------------|--|--|--|--|--|--|--|
| UPC# | Description | | | | | | | |
| 25002 | 1/4" yellow FlexFlow adapter | | | | | | | |
| 25202 | 1/4" blue FlexFlow adapter | | | | | | | |
| 25602 | 1/4" red FlexFlow adapter | | | | | | | |
| 25980 | 3-pak: 25002, 25202, 25602 | | | | | | | |
| 25802 | 1/4" Heavy Duty FlexFlow adapter | | | | | | | |
| 26002 | 3/8" Heavy Duty FlexFlow adapter | | | | | | | |
| 26202 | Yellow std. "B" FlexFlow adapter | | | | | | | |
| 27002 | Acme 1/2" yellow FlexFlow adapter | | | | | | | |
| 19095 | Set of 2 handles and screws | | | | | | | |
| 93833 | 1/4" replacement ball valve only | | | | | | | |
| 93832 | 3/8" replacement ball valve only | | | | | | | |
| 25001 | Replacement yellow hose only | | | | | | | |
| 25201 | Replacement blue hose only | | | | | | | |
| 25601 | Replacement red hose only | | | | | | | |

YELLOW JACKET® PLUS IIM HOSE with compact ball valve end



· New compact design ball valve at end of hose fits tight areas and traps all the gas.

- Full flow valve for faster recovery.
- Low loss fitting.
- · Hose and ball valve rated for higher pressure. 4000 psi burst and 800 psi working pressure uses standard gasket and valve opening.
- · UL recognized assemblies (File SA9737).

| Plu | Plus II hose with new ball valve end | | | | | | | | | |
|------|--------------------------------------|-------|-------|---------|--|--|--|--|--|--|
| L. | Yellow | Blue | Red | 3 - Pak | | | | | | |
| 36" | 29036 | 29236 | 29636 | 29983 | | | | | | |
| 48" | 29048 | 29248 | 29648 | 29984 | | | | | | |
| 60" | 29060 | 29260 | 29660 | 29985 | | | | | | |
| 72" | 29072 | 29272 | 29672 | 29986 | | | | | | |
| 96" | 29096 | 29296 | 29696 | 29988 | | | | | | |
| 10' | 29110 | 29310 | 29710 | - | | | | | | |
| 12' | 29112 | 29312 | 29712 | - | | | | | | |
| 25' | 29125 | 29325 | 29725 | - | | | | | | |
| 50' | 29150 | 29350 | 29750 | - | | | | | | |
| 75' | 29175 | 29375 | 29775 | - | | | | | | |
| 100' | 29199 | 29399 | 29799 | _ | | | | | | |

Hoses with 5/16" service end for R-410A on page 48.

PLUS II HOSE with FlexFlow™ valve



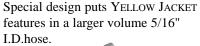
Available with FlexFlow valve -

- Valve handle position shows when valve is opened, closed or anywhere between.
- Improved smaller ergonomic valve with zero restriction for maximum
- Flexible length of hose between valve and fitting makes access easier to tight areas.
- UL recognized assemblies (File SA9737).

| F | FlexFlow valve 6" from angle end | | | | | | | | |
|------|----------------------------------|-------|---------|-------|--|--|--|--|--|
| L. | Yellow | Red | 3 - Pak | | | | | | |
| 36" | 25036 | 25236 | 25636 | 25983 | | | | | |
| 48" | 25048 | 25248 | 25648 | 25984 | | | | | |
| 60" | 25060 | 25260 | 25660 | 25985 | | | | | |
| 72" | 25072 | 25272 | 25672 | 25986 | | | | | |
| 96" | 25096 | 25296 | 25696 | 25988 | | | | | |
| 10' | 25110 | 25310 | 25710 | - | | | | | |
| 12' | 25112 | 25312 | 25712 | _ | | | | | |
| 25' | 25125 | 25325 | 25725 | - | | | | | |
| 50' | 25150 | 25350 | 25750 | - | | | | | |
| 75' | 25175 | 25375 | 25775 | _ | | | | | |
| 100' | 25199 | 25399 | 25799 | _ | | | | | |
| Hose | Hose gaskets page 34. | | | | | | | | |

3/8" PLUS II "B" CHARGING HOSE now available in colors

Special design puts YELLOW JACKET features in a larger volume 5/16"



Hose now uses Plus II technology which includes double barrier and higher working pressure.

Burst pressure is now 3000 psi with

working pressure 600 psi.

Available with larger selection of fittings to fit customer needs. Also available in red, yellow, and blue.



| | Most | comm | only sele | ected | | Other selections | | | | |
|------|------------------------------|-------|-----------|-------|---------------------|------------------|-------|-------|--------------------|----------------------------|
| L. | 3/8" fl. str. x 3/8" fl. str | | | | 3/8" fl. x Flex- | | | | 3/8" fl. x 3/8" | 1/4" fl.str. x 1/4" fl. |
| | Yello | ow | Blue | Red | Flow | Yellow | Blue | Red | 90° | 45° |
| 36" | 14536 | B36 | 27836 | 28036 | 26236 | 18136 | 28236 | 28436 | 20036 | 20436 |
| 48" | 14548 | B48 | 27848 | 28048 | 26248 | 18148 | 28248 | 28448 | 20048 | 20448 |
| 60" | 14560 | B60 | 27860 | 28060 | 26260 | 18160 | 28260 | 28460 | 20060 | 20460 |
| 72" | 14572 | B72 | 27872 | 28072 | 26272 | 18172 | 28272 | 28472 | 20072 | 20472 |
| 96" | 14596 | B96 | 27896 | 28096 | 26296 | 18196 | 28296 | 28496 | 20096 | 20496 |
| 10' | 14610 | B120 | 27910 | 28110 | 26310 | 18210 | 28310 | 28510 | 20110 | 20510 |
| 12' | 14612 | B144 | 27912 | 28112 | 26312 | 18212 | 28312 | 28512 | 20112 | 20512 |
| 25' | 14625 | B300 | 27925 | 28125 | 26325 | 18225 | 28325 | 28525 | 20125 | 20525 |
| 50' | 14650 | B600 | 27950 | 28150 | 26350 | 18250 | 28350 | 28550 | 20150 | 20550 |
| 75' | 14675 | B900 | 27975 | 28175 | 26375 | 18275 | 28375 | 28575 | 20175 | 20575 |
| 100' | 14699 | B1200 | 27999 | 28199 | 26399 | 18299 | 28399 | 28599 | 20199 | 20599 |
| | | | | | | | | | | |

YELLOW JACKET® PLUS II™ 1/4" HEAVY DUTY CHARGING HOSE



- 900 psi working pressure; 3500 psi burst with 7/32" I. D. hose.
- Pulls 75 micron vacuum or better

on 36" hose.

· This hose is also recommended for R-410A higher pressures.

| | Most commo | nly selecte | Other selections | | | | | |
|------|--------------------------|-----------------------|------------------|---|-------------------------|--|--|--|
| L. | HCA Hose Str. x Angle | Hose with FlexFlow | | | HCS Hose Str. x Str. | | | |
| 12" | 15012 HCA-12" | - | - | 15212 HCL-12" | 15412 HCS-12" | | | |
| 24" | 15024 HCA-24" | - | - | 15224 HCL-24" | 15424 HCS-24" | | | |
| 36" | 15036 HCA-36" | 25836 | 29836 | 15236 HCL-36" | 15436 HCS-36" | | | |
| 48" | 15048 HCA-48" | 25848 | 29848 | 15248 HCL-48" | 15448 HCS-48" | | | |
| 60" | 15060 HCA-60" | 25860 | 29860 | 15260 HCL-60" | 15460 HCS-60" | | | |
| 72" | 15072 HCA-72" | 25872 | 29872 | 15272 HCL-72" | 15472 HCS-72" | | | |
| 96" | 15096 HCA-96" | 25896 | 29896 | 15296 HCL-96" | 15496 HCS-96" | | | |
| 10' | 15110 HCA-120" | 25910 | 29910 | Black only. Longer | lengths available. | | | |
| 12' | 15112 HCA-144" | 25912 | 29912 | Please specify. | | | | |
| 25' | 15125 HCA-300" | 25925 | 29925 | The position of the new FlexFlow valve lets you know for sure when it's fully opened securely closed or anywhere between. | | | | |
| 50' | 15150 HCA-600" | 25950 | 29950 | | | | | |
| 75' | 15175 HCA-900" | 25875 | 29975 | | | | | |
| 100' | 15199 HCA-1200" | 25999 | 29999 | | | | | |

HEAVY DUTY PLUS II 3/8" COMBINATION CHARGING/HI-VACUUM HOSE



Pull a vacuum much faster with this 5/16" I.D. heavy duty hose than with the 1/4" hose.

- Permeation resistant Plus II barrier.
- Working pressure 750 psi; 3000 psi burst.

| | Most | commonly s | elected | Other selections | | | | |
|------|----------------------------------|------------|-----------------------------|---------------------------|---------------------------|------------------------------------|---------------------------|--|
| L. | 3/8" fl. str. x 3/8" fl. str. | | 3/8" fl. str. & FlexFlow | 3/8" fl. x 3/8" 45° | 3/8" fl. x 3/8" 90° | 3/8" fl. x 1/4" 45° | 1/4" fl. x 1/4" 45° | |
| 36" | 15636 | BC-36" | 26036 | 19636 | 19836 | 16236 BCA-36" | 20236 | |
| 48" | 15648 | BC-48" | 26048 | 19648 | 19848 | 16248 BCA-48" | 20248 | |
| 60" | 15660 | BC-60" | 26060 | 19660 | 19860 | 16260 BCA-60" | 20260 | |
| 72" | 15672 | BC-72" | 26072 | 19672 | 19872 | 16272 BCA-72" | 20272 | |
| 96" | 15696 | BC-96" | 26096 | 19696 | 19896 | 16296 BCA-96" | 20296 | |
| 10' | 15710 | BC-120" | 26110 | 19710 | 19910 | Longer lengths | 20310 | |
| 12' | 15712 | BC-144" | 26112 | 19712 | 19912 | available on | 20312 | |
| 25' | 15725 | BC-300" | 26125 | 19725 | 19925 | hose in this chart. | 20325 | |
| 50' | 15750 | BC-600" | 26150 | 19750 | 19950 | Please specify. Longer than 8' not | 20350 | |
| 75' | 15775 | BC-900" | 26175 | 19775 | 19975 | recommended for | 20375 | |
| 100' | 15799 | BC-1200" | 26199 | 19799 | 19999 | evacuation. | 20399 | |

CYLINDER VALVE HOSES with finger tight drum fitting

Designed for finger tight operation on 125 pound and 145 pound refrigerant cylinders.

- · Gaskets seal without wrenches.
- 3/4" NPS at one end: 1/4" or 3/8"

CVB-72

| | the other. | ′ | 1/4 OI 5/6 | A STATE OF THE PARTY OF THE PAR |
|-----|------------|--------|-----------------|--|
| L. | UPC # | Part # | Туре | Fittings |
| 12" | 18612 | CVX-12 | 1/4" heavy duty | 1/4" Male flare x 3/4" NPS |
| 12" | 18912 | CVY-12 | 3/8" heavy duty | 3/8" Male flare x 3/4" NPS |
| 72" | 18072 | CVH-72 | 1/4" premium | 1/4" Female flare x 3/4" NPS |

Cylinder valve adapters available without hose. See page 34.

3/8" standard

| 6 | The state of the s |
|-----|--|
| E . | |
| | |
| | a di a constante |

3/8" Female flare x 3/4" NPS

| of hose at 80°F. | | | | | | | | |
|-----------------------|------|------|-------|--------|--------|--|--|--|
| Hose | R-12 | R-22 | R-502 | R-134a | R-410A | | | |
| 1/4" Premium | .34 | .31 | .32 | .31 | .28 | | | |
| 1/4" Plus II | .36 | .33 | .34 | .33 | .29 | | | |
| 3/8" Standard | .85 | .77 | .78 | .77 | .68 | | | |
| 3/8" Heavy Duty | .70 | .63 | .64 | .64 | .56 | | | |

18372

YELLOW JACKET® HEAVY DUTY PLUS II™ 1/2" and 5/8" COMBINATION CHARGING/ HI-VACUUM HOSE



- Heavy-use construction with *Plus II* barrier technology for use with most refrigerants. Reduces permeation and vacuum loss. Features:
- Large ID reduces vacuum time substantially over 1/4" or 3/8" hose.
 Pull a more complete vacuum.
- Faster refrigerant transfer.

- · Faster charging on large systems.
- 500 psi working pressure; 2000 psi burst. 1/2" and 5/8" assemblies.
- Various fittings available on request.
- 1/4" access valve connection standard on one end of CA and DA hoses.

| | Most commonly selected | | | | Other selections | | | | | |
|-----|------------------------|--------|---------|-------------------|---------------------------------------|------------|--------------------------------------|------------|----------------------------|----------------------------|
| L. | "C" 1/2 | | | /8" fl. 8" fl. | "CA" 1/4" angle end x 1/2" fl. | | "DA" 1/4" angle end x 5/8" fl. | | "C" 1/2" fl. x 3/8" fl. | "C" 3/8" fl. x 3/8" fl. |
| 36" | 15836 | C-36" | 16036 | D-36" | 16436 | CA-36 | 16636 | DA-36 | 19236 | 20636 |
| 48" | 15848 | C-48" | 16048 | D-48" | 16448 | CA-48 | 16648 | DA-48 | 19248 | 20648 |
| 60" | 15860 | C-60" | 16060 | D-60" | 16460 | CA-60 | 16660 | DA-60 | 19260 | 20660 |
| 72" | 15872 | C-72" | 16072 | D-72" | 16472 | CA-72 | 16672 | DA-72 | 19272 | 20672 |
| 96" | 15896 | C-96" | 16096 | D-96" | 16496 | CA-96 | 16696 | DA-96 | 19296 | 20696 |
| 10' | 15910 | C-120" | 16110 | D-120" | 36" ho | se will p | ull to | | 19310 | 20710 |
| 12' | 15912 | C-144" | 16112 | D-144" | · · · · · · · · · · · · · · · · · · · | | | | 20712 | |
| 25' | 15925 | C-300" | 16125 | D-300" | Hoses longer than 8' not 19325 | | | 20725 | | |
| 50' | 15950 | C-600" | 16150 | D-600" | recom | mended | for evad | cuation. | 19350 | 20750 |
| Bla | ck only. | Longer | lengths | available | e. Spec | cify type, | length | and fittin | g combination | n. |

YELLOW JACKET HEAVY DUTY 3/4" CHARGING HOSE



Large 3/4" I.D. designed to save time in charging or evacuation of centrifugals and other large systems.

- Constructed for heavy duty use with most refrigerants.
- 500 psi working pressure; 2500 psi burst.
- Now available with hex fittings.
- Available with steel 3/4" female, 3/4" male flares or 3/4" male pipe.

| L | 3/4" fl. x 3/4" fl. – "O"-ring seal | 3/4" hex x 3/4" hex copper gasket seal |
|-----|---|--|
| 12" | 18412 | 20812 |
| 24" | 18424 | 20824 |
| 36" | 18436 | 20836 |
| 48" | 18448 | 20848 |
| 60" | 18460 | 20860 |
| 72" | 18472 | 20872 |
| 96" | 18496 | 20896 |
| 10' | 18510 | 20910 |
| 12' | 18512 | 20912 |
| 25' | 18525 | 20925 |
| 50' | 18550 | 20950 |

10 Pack of "0"-rings - 19012

AUTOMOTIVE MANIFOLD HOSES for 134a systems



These 1/4" hoses combine *Plus II* hose with Acme fittings to meet SAE requirements. You get *Plus II* double-barrier protection in a hose manufactured specifically for automotive applications. Fitting threads are 1/2" Acme fe. and 14mm male. Use adapters on page 36.

1/2" Acme end uses 19020 gasket.

| | Yellow | Red | Blue |
|-----|--|------------------------------------|------------------------------------|
| L | 1/2" fe. Acme x 1/2" fe. Acme | 1/2" fe. Acme x 14mm male | 1/2" fe. Acme x 14mm male |
| 36" | 27036 | 27636 | 27236 |
| 48" | 27048 | 27648 | 27248 |
| 60" | 27060 | 27660 | 27260 |
| 72" | 27072 | 27672 | 27272 |
| 96" | 27096 | 27696 | 27296 |

Longer lengths available. Please specify. These fittings are not suitable for regular HVAC&R applications.

NOTE: These hoses meet SAE requirements J2196 and are U.L. 1963 recognized components for refrigerants R-12, R-22, R-500, R502, and R-134a.

General info and specs for all hose assemblies below

YELLOW JACKET® stainless steel assemblies are 300 series corrugated hose and braid for applications where temperature and pressure could be a problem.

With stainless steel braid wrapping a stainless steel core, all hoses on this page prevent permeation and moisture infusion. Use with all standard refrigeration oils and refrigerants, as well as the new alternative oils and refrigerants including R-123.

Standard and custom length assemblies are made to order for immediate shipment.

| Stainless Steel Hose Specifications | | | | | | | | | |
|-------------------------------------|------------------|------------------------|-----------------------|---------------------------------|--|--|--|--|--|
| Size | Max psi working* | Flexing bend radius | Permanent bend radius | Temperature/pressure correction | | | | | |
| 1/4" | 1275 | 5.5" | 1" | 68°F - 1.00 | | | | | |
| 3/8" | 1000 | 6.5" | 1-1/4" | | | | | | |
| 1/2", 5/8" | 1200 | 8.5" | 1-1/2" | 200°F86 300°F80 | | | | | |
| 3/4", 7/8" | 725 | 10" | 2" | | | | | | |
| 1", 1-1/8" | 700 | 11.5" | 2-3/4" | 400°F78 | | | | | |
| 1-1/4", 1-3/8" | 550 | 13" | 3-1/4" | 500°F77 800°F76 900°F74 | | | | | |
| 1-1/2" | 450 | 15" | 3-3/4" | | | | | | |
| 2" | 450 | 17.5" | 5" | 900°F74 1000°F70 | | | | | |
| 2-1/2" | 300 | 21" | 7" | 1000170 | | | | | |
| 3" | 350 | 23" | 9'' | | | | | | |

^{*} PSI at 68°F with a four to one safety factor. Core is T-321 SS with 300 Series SS braid.

Applications: vacuum and charging, vibration isolation, movable components, and permanent application.

QUICK COUPLER ASSEMBLY – for vacuum & charging

Oversized to increase flow and speed evacuation. Pull 25 microns and better on 36" length. Brass quick coupler.

Other features:

- Standard 45° angle at one end on 1/4" and 3/8"; 90° available.
- Straight fittings only on 1/2", 5/8" and 3/4".



| OAL | 1/4" Str. x 45° 1/4" I.D. | 3/8" Str. x 45° 3/8" I.D. | 1/2" Str. x Str. 1/2" I.D. | 5/8" Str. x Str. 1/2" I.D. | 3/4" Str. x Str. 3/4" I.D. |
|-----|------------------------------|------------------------------|-------------------------------|-------------------------------|-------------------------------|
| 36" | 81636 | 81736 | 81836 | 81936 | 82036 |
| 48" | 81648 | 81748 | 81848 | 81948 | 82048 |
| 60" | 81660 | 81760 | 81860 | 81960 | 82060 |

BRASS FLARE ASSEMBLY for display cases etc.



| FL aims | Male fl. | NA-1- (1 | Fe. fl. |
|----------------------|------------|----------------------|-----------|
| Fl. size x length | x Male fl. | Male fl. x Fe fl. | x Fe. fl. |
| 1/4" x 36" | 82136 | 83136 | 84136 |
| 1/4" x 48" | 82148 | 83148 | 84148 |
| 3/8" x 36" | 82236 | 83236 | 84236 |
| 3/8" x 48" | 82248 | 83248 | 84248 |
| 1/2" x 36" | 82336 | 83336 | 84336 |
| 1/2" x 48" | 82348 | 83348 | 84348 |
| 5/8" x 36" | 82436 | 83436 | 84436 |
| 5/8" x 48" | 82448 | 83448 | 84448 |
| 3/4" x 36" | 82536 | 83536 | 84536 |
| 3/4" x 48" | 82548 | 83548 | 84548 |

SWEAT FITTING ASSEMBLY



Sweat x Sweat

| | male at Fitting | | Male at Fitting |
|-------|--------------------|-------|--------------------|
| 86136 | 1/4" x 36" | 85136 | 1/4" x 36" |
| 86236 | 3/8" x 36" | 85236 | 3/8" x 36" |
| 86336 | 1/2" x 36" | 85336 | 1/2" x 36" |
| 86436 | 5/8" x 36" | 85436 | 5/8" x 36" |
| 86536 | 3/4" x 36" | 85536 | 3/4" x 36" |
| 86636 | 7/8" x 36" | 85636 | 7/8" x 36" |
| 86736 | 1 1/8" x 36" | 85736 | 1 1/8" x 36" |
| 86836 | 1 3/8" x 36" | 85836 | 1 3/8" x 36" |

NOTE: Custom lengths are available for all stainless steel hose assemblies on this page.

MALE PIPE ASSEMBLY – for large applications



| UPC# | Fittings MPT | OAL* | Max psi @ 68°F |
|-------|--------------|------|-------------------|
| 89111 | 3/4" | 11" | 725 |
| 89212 | 1" | 12" | 700 |
| 89313 | 1 1/4" | 13" | 550 |
| 89414 | 1 1/2" | 14" | 450 |
| 89518 | 2" | 18" | 350 |
| 89620 | 2 1/2" | 20" | 250 |
| 89722 | 3" | 22" | 200 |

^{*} Minimum recommended length for satisfactory service.

MALE PIPE ASSEMBLY – for connecting moving parts



Male NPT x Male NPT

| UPC# | Fittings MPT | OAL | Max psi @ 68°F |
|-------|-----------------|-----|-------------------|
| 87136 | 1/4" | 36" | 1125 |
| 87236 | 3/8" | 36" | 975 |
| 87336 | 1/2" | 36" | 875 |
| 87536 | 3/4" | 36" | 725 |

Get maximum benefit from your Yellow Jacket metal hoses –

Keep your hoses on the job longer and the Ritchie Warranty in effect by avoiding sharp bending and twisting that causes early failure. The warranty does not cover fatigue failure.

SAFETY GOGGLES



Helps protect your eyes against metal particles, sparks, refrigerant gases, etc. when working on HVAC&R systems.

Safety goggles are recommended any time you work on a system.

| UPC# | Description |
|-------|---------------------------|
| 11002 | Safety goggles |
| 11003 | Ventilated safety goggles |

A safe professional is a more productive one.

Always use a pressure regulator when using high pressure gases such as nitrogen. Hoses in this catalog are not recommended for use with high pressure gases such as nitrogen.

PRESSURE CONTROL HOSES



Replaces regular copper capillary tubing on failure cut out controls and refrigeration pressure controls, saving you money. Also eliminates capillary failure due to work hardening from vibration. Easy to install, long lasting. Works better than Teflon hose.

- 1/4" operates to 600 psi and 200°F. 3/8" operates to 500 psi and 200°F.
- Hex style fittings with 1/4" SAE thread. Straight or 90°.

| 1/4 | 1/4" Hex Fittings Assemblies | | | | | |
|-----|------------------------------|-------|--|--|--|--|
| L. | L. Str. x Str. Str. x 90° | | | | | |
| 12" | 78212 | 78113 | | | | |
| 18" | 78218 | 78118 | | | | |
| 24" | 78224 | 78124 | | | | |
| 30" | 78230 | 78130 | | | | |
| 36" | 78236 | 78136 | | | | |
| 48" | 78248 | 78148 | | | | |

78160

78260

| 3/8 | 3/8" Hex Fittings Assemblies | | | | | |
|-----|------------------------------|------------|--|--|--|--|
| L. | Str. x Str. | Str. x 90° | | | | |
| 12" | 00101 | N/A | | | | |
| 18" | 00102 | N/A | | | | |
| 24" | 00103 | N/A | | | | |
| 36" | 00104 | N/A | | | | |
| 48" | 00105 | N/A | | | | |
| 60" | 00438 | N/A | | | | |

Applications:

60"

- Industrial
- · Commercial
- Supermarket rack

YELLOW JACKET® TEFLON® HOSE for wide variety of industrial applications



Specially-designed hose provides strength with stainless steel braid over a Teflon core. Features:

- Resistance to most corrosive materials.
- Temperature range from -100°F to 450°F.
- Variety of applications high and low pressure chemical lines, hot water, steam, oil, air, petroleum

products, food processing and more.

- Meets FDA requirements.
- 3/16"-3/4" SAE female swivel brass fittings; 1/8"-1" MPT brass fittings.
- 1/4" 90° x 1/4" straight flare.

| Hose : | specific | ations | | Brass SAE fe. flare swivels each end Brass male pipe each end | | | | | | | | | | | |
|--------------|--------------|--------------------|--------------|---|-------------|--|-------------|--------|-----------|-----------|-----------------|------------------|------------|-------|-------|
| Hose I.D. | Max. W.P. | Min. burst | Min. bend | Flare size | Thread size | UPC# - overall length 12" 18" 24" 36" 48" | | | Pipe thd. | UP 12" | C# - ove 18" | erall len 24" | gth 36" | | |
| 1/8" | 3000 | 12000 | 2" | 3/16" | 3/8-24 | 31112 | 31118 | 31124 | 31136 | 31148 | _ | _ | _ | - | - |
| 3/16" | 3000 | 12000 | 2" | 1/4" | 7/16-20 | 31212 | 31218 | 31224 | 31236 | 31248 | 1/8" | 32212 | 32218 | 32224 | 32236 |
| 3/16" | 3000 | 12000 | 3" | 1/4"* | 7/16-20(1) | 31012 | 31018 | 31024 | 31036 | 31048 | _ | _ | - | - | _ |
| 1/4" | 3000 | 12000 | 3" | 5/16" | 1/2-20 | 31312 | 31318 | 31324 | 31336 | 31348 | _ | - | - | - | - |
| 5/16" | 3000 | 12000 | 4" | 3/8" | 5/8-18 | 31412 | 31418 | 31424 | 31436 | 31448 | 1/4" | 32412 | 32418 | 32424 | 32436 |
| 13/32" | 2000 | 8000 | 5.2" | 1/2" | 3/4-16 | 31512 | 31518 | 31524 | 31536 | 31548 | 3/8" | 32512 | 32518 | 32524 | 32536 |
| 1/2" | 1500 | 6000 | 6.5" | 5/8" | 7/8-14 | 31612 | 31618 | 31624 | 31636 | 31648 | 1/2" | 32612 | 32618 | 32624 | 32636 |
| 5/8" | 1200 | 4800 | 7.7" | 3/4" | 1 1/16-14 | 31712 | 31718 | 31724 | 31736 | 31748 | 3/4" | 32712 | 32718 | 32724 | 32736 |
| 7/8" | 1100 | 4400 | 8.7" | | | | | | | | 1" | 32812 | 32818 | 32824 | 32836 |
| | | nmended of permeat | | Brass fittings standard. Stainless available if specified, except for 3/8" and 3/4" SAE flare. Brass fittings standard. Stainles available if specified. | | | tainless fi | ttings | | | | | | | |

Note: Above pressures in PSI

YELLOW JACKET® AMMONIA CHARGING HOSE

Designed with steel quick couplers at both ends. Features include:

- Regular CH20 gaskets for 1/4". CH11 gaskets for 3/8".
- 1/4" 900 psi wp 3500 psi burst.
- 3/8'' 500 psi wp 2000 psi burst





| | | Str. fl. I" 45° | | Str. fl. |
|-----------------------------------|-------|--------------------|-------|----------|
| L | UPC# | Part # | UPC# | Part # |
| 48" | 16848 | NHA-48" | 19448 | NBC-48" |
| 72" | 16872 | NHA-72" | 19472 | NBC-72" |
| 96" | 16896 | NHA-96" | 19496 | NBC-96" |
| 10' | 16910 | NHA-120" | 19510 | NBC-120" |
| 12' | 16912 | NHA-144" | 19512 | NBC-144" |
| Ctaal half union ammania fittinga | | | | |

Steel half union ammonia fittings

UPC # 16801 (44372) - 1/4" male fl. x 1/4" MPT male Str.

UPC # 16802 (44376) – 1/4" male fl. x 1/4" MPT male 90°.

UPC # 16803 – 3/8" male fl. x 1/4" MPT male

NH³ manifolds page 43.

AMMONIA HOSE – (permanent installation)



Specially designed 1/2" I.D. hose with 500 psi working pressure; 2000 psi burst steel fittings.

Not for use below -50°F.

| L. | UPC # 1/4" MPT | UPC # 3/8" MPT | UPC # 1/2" MPT |
|-----|-------------------|-------------------|-------------------|
| 6' | 78506 | 78406 | 78306 |
| 8' | 78508 | 78408 | 78308 |
| 10' | 78510 | 78410 | 78310 |
| 12' | 78512 | 78412 | 78312 |

Other lengths up to 50' available. Please specify length and size

YELLOW JACKET FUEL OIL ASSEMBLY HOSES

Reinforced 3/16" I.D. hose designed for quick pump to nozzle connection and oil burner connections.

Flexible to absorb vibration and swelling while providing positive cut-off.



| UPC # | Description | Fittings | Lengths |
|-------|---|-------------------------------------|---------|
| 78041 | Pump to nozzle connector | 3/16" Fe. fl. x 3/16" Fe. fl. | 12" |
| 78042 | Pump to nozzle connector | 1/4" Fe. fl. x 1/4" Fe. fl. | 12" |
| 78112 | Pump to nozzle connector or gauge to pump | 1/8" NPT Fe. swivel x 1/8" NPT Male | 12" |
| 78043 | Pump to nozzle connector | 3/16" Fe. fl. x 3/16" Fe. fl. | 18" |
| 78044 | Pump to nozzle connector | 1/4" Fe. fl. x 1/4" Fe. fl. | 18" |

OIL PUMP VIBRATION ELIMINATOR

Reinforced 5/16" I.D. rubber hose helps eliminate noise and vibration when installed in a heating system.



| UPC # | Description | Fittings |
|-------|----------------------|---------------------------------|
| 78012 | Oil burner connector | 3/8" Male flare x 1/4" NPT Male |

VACUUM/CHARGE VALVE & CORE TOOLS



The original vacuum/charge valves to speed service work and remove and replace Schrader valves. Also, for fast recovery and vacuum.

| UPC# | Description | |
|-------|---|--|
| 18990 | Deluxe vacuum / charge valve | |
| 18995 | "O" ring set | |
| 18996 | Shut-off stem | |
| 18997 | Grappler rod and nut assembly | |
| 19000 | Original vacuum / charge valve without extra 1/4" access port | |

SINGLE VALVES



Individual manifolds for high and low sides of system. Available with 0-500 psi pressure gauge or 30"-0-350 psi compound gauge.

Individual valves are available in two or three port versions. Nylon seals with double "O" rings.


| UPC# | Description |
|-------|---|
| 40317 | Hi-side manifold with gauge |
| 40318 | Lo-side manifold with gauge |
| 40315 | 2 port valve - 1/8" NPT female x 1/4" male flare |
| 40325 | 3 port valve - 1/8" NPT female x two 1/4" male flares |
| 40350 | 2 port valve - 1/4" QC female with CH14 depressor x 1/4" male flare with Schrader |

MODIFIED NEEDLE VALVE



| UPC# | Description |
|-------|----------------------------------|
| 69670 | Needle type bleed valve 1/4" SAE |
| 19020 | Gaskets (10 pkg) |

FULL CONTROL BALL VALVES FOR VACUUM/CHARGING



When building your own charging/vacuum system, these straight flow-through valves connect hoses and provide full-flow capacity. No angles to cause restrictions and pressure drops. Handle position shows when the valve is opened, securely closed and anywhere between. Use gaskets on page 34.


| | M. fl. x M. fl. | M. fl. x Fe. fl. | M. fl. x 1/4" FPT |
|------------|---|---------------------|----------------------|
| 1/4" SAE* | 93834 | 93844 | 93833 |
| 3/8" SAE* | 93836 | 93846 | 93832 |
| 1/2" SAE | 93838 | 93848 | - |
| Acme 1/2"* | 93830 93840 93831 | | 93831 |
| 19095 | Replacement handle/screw for all 1/4", 3/8" & Acme valves | | |
| 19096 | Replacement handle/screw for all 1/2"SAE valve | | |

^{*} U.L. Listed

4 IN 1 BALL VALVE TOOL for vacuum, charge, cores and recovery



Remove and replace Schrader cores without losing charge.



- **1. Vacuum valve.** Extra 1/4" side port to attach electronic micron vacuum gauge right at system for greater accuracy.
- **2. Core removal access.** Lets you evacuate and charge through an unrestricted line for increased speed and higher vacuum.
- 3. Core replacement.
- **4. Recovery valve.** Core removal allows recovery unit to work at maximum efficiency, speeding the recovery process.

| UPC# | Description |
|-------|---|
| 18975 | Vacuum/charge ball valve |
| 18980 | Accessory set - 2 piece |
| 18978 | Schrader rethreading accessory |
| 18979 | Broken Schrader remover acc. |
| 18997 | Grappler rod/nut assembly |
| 18973 | Gasket for 18975 (5 pk.) |
| 18974 | Seal Kit incl. core, cap, 3 "O"-rings, gasket |

GAS RETENTION VALVE



Sturdy valve controls refrigerant flow from access fitting. Closes Schrader

before disconnecting. New back seat valve feature to retain gas in hose when disconnecting.

| UPC# | Description |
|-------|-------------------|
| 18993 | Gas control valve |
| 18995 | "O"-ring set |

NEW COMPACT BALL VALVE



Now a smaller ball valve more compact – still features full flow. Metal valve handle, add to hoses for charging and recovery. UL recognized assembly.

| UPC# | Description |
|-------|------------------------------------|
| 93844 | 1/4" compact ball valve - straight |
| 93843 | 1/4" compact ball valve – 45° |
| 93842 | Set of 3 – 45° compact ball valves |

YELLOW JACKET SUPERHEAT CALCULATION KIT



With the 18975 access valve, °F and °C digital thermometer and core extractor tool you can easily take an internal temperature reading for calculating system superheat.

- Read from -58°F to 302°F (-50°C to 150°C).
- Remove and replace broken Schrader cores without opening system.
- Chase damaged threads.
- See other features on this page for 4 in 1 ball valve tool.



| UPC# | Description |
|-------|---|
| 69104 | Complete Superheat Kit and Accessories (as shown) |
| 69103 | Superheat Kit w/o accessory kit |
| 69106 | Digital Thermometer and Nut - 40° to 230° F |
| 69107 | Pocket Thermometer - page 60 |

Snap-It™ COUPLER

- Snaps on over 1/4" flare threads with Schrader cores.
- Forms tight connection immediately.
- Instantly activates the Schrader in access fitting.
- · Instantly shuts off end of hose when sleeve is pulled back and coupler pops off access fitting.
- · Virtually no gas release to atmosphere. Eliminates frostbite.
- One piece construction.



| UPC# | Description |
|-------|-----------------------------|
| 19090 | Snap-it™ Coupler |
| 19094 | O ring for coupler (10 pkg) |

OUICK COUPLER GASKETS &"0"-RINGS

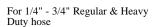












to resist blow out.

The only gaskets designed

for optimum performance with Yellow Jacket® Charging Hoses. Works with all refrigerants. Manufactured to strict tolerances



| UPC # | Part | Qty. | Hose/Coupler |
|--------|------------------|--------|-----------------------------|
| 19010 | CH20 and CH14 | 6 3 | 1/4" hose opener |
| 19020 | CH20/10 | 10 | 1/4" hose 1/2" Acme hose |
| 19005 | CH20/100 | 100 | 1/4" hose |
| 19011 | CH11 | 10 | 3/8" hose |
| 19015 | CH80 | 10 | 1/2"-5/8" hose |
| 19012 | - | 10 | 3/4" hose |
| 18001 | _ | 10 | Cylinder Valve** |
| 19021 | - | 10 | 1/8" Coupler |
| 19025* | - | 10 | 1/4" "O"-ring |
| 19026* | - | 10 | 3/8" "O"-ring |
| 19027* | - | 10 | 1/2" "O"-ring |
| 19034 | - | 10 | "O"-ring for 14mm male |
| 19037 | _ | 10 | 1/4" SealRight "O"-ring |
| 19094 | - | 10 | Snap-It "O"-rings |

- Gaskets for some metal hoses. Others uses 19020 or 19011 gaskets.
- ** Flat washer.

PARTS KITS & EMPTY BOXES



19003 COMPLETE KIT includes following gaskets, valve openers and SealRight parts in a 12 compartment case #19003.

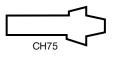
- Five 1/8" gaskets
- Five 1/8" valve openers
- 100 1/4" gaskets
- Ten 1/4" and 3/16" adjustable CH14 valve openers
- Ten 1/4" valve openers
- Ten 3/8" gaskets
- Ten 1/2"-5/8" gaskets
- · Ten cylinder valve gaskets
- Ten SealRight "O"-rings
- Four SealRight plug assemblies
- Four SealRight nut and clip

EMPTY PARTS BOXES

| UPC # | Size | Description |
|-------|------------------------|--------------------------|
| 19004 | 11" x 6 3/4" x 3/4" | Kit box with parts label |
| 60177 | 11" x 6 3/4" x 3/4" | 6 compartments empty |
| 60178 | 11" x 6 3/4" x 3/4" | 12 compartments empty |
| 60135 | 11" x 6 3/4" x 3/4" | 18 compartments empty |

YELLOW JACKET ADJUST-A-VALVE™ OPENERS







High volume flow pattern

The patented "adjust-a-valve" opens out of tolerance Schrader valves in 1/4" and 3/16" couplers. Simply rotate the opener with needle nose pliers to the desired height. When finished, rotate back. (Pat. No. 3592439).

| UPC # | Part | Description |
|-------|------|---------------------------|
| 19302 | CH14 | Ten adjust. valve openers |
| 19301 | CH75 | Ten 1/4" valve openers |
| 19304 | _ | Ten 1/8" valve openers |

QUICK COUPLER-STYLE BRAZE-IN FITTINGS



For service professionals who need a braze-in brass fitting with replaceable soft seat, these quick coupler-style fittings are the same as supplied on metal hose. Assemblies available in straight, 45°, and 90°.

| UPC# | Description |
|-------|---------------------------------|
| 19082 | 1/4" str. fe. fl. w/CH20 gasket |
| 19083 | 1/4" 45° fe. fl. w/CH20 gasket |
| 19084 | 1/4" 90° fe. fl. w/CH20 gasket |
| 19085 | 3/8" str. fe. fl. w/CH11 gasket |
| 19086 | 3/8" 45° fe. fl. w/CH11 gasket |
| 19087 | 3/8" 90° fe. fl. w/CH11 gasket |
| 19088 | 1/2" str. only fe. w/quad ring |

Use 19020 (CH20), 19011 (CH11) and 19027 seals (quad ring).


125 & 145 LB. CYLINDER **VALVE ADAPTER**

Finger tight adapters fit 125 and 145 lb. cylinders. No wrench. Seal remains seated. 1/4" or 3/8" male fitting.



| UPC# | Description |
|-------|--|
| 19105 | 3/4" NPS finger tight cylinder adapter with 1/4" male flare |
| 19106 | 3/4" NPS finger tight cylinder adapter with 3/8" male flare |

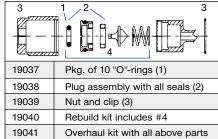
SealRight™ QUICK COUPLERS




Innovative SealRight fittings automatically and immediately trap refrigerant in the hose when disconnected, helping meet nonventing regulations and preventing finger burns. One-piece attaches quickly, saving up to 50% in time compared to 2-piece quick couplers. Works with or without Schrader core.

Gaskets resist deterioration from CFC, HCFC, HFC refrigerants, and new oils. Field serviceable.

| UPC# | Description |
|-------|-------------------------------------|
| 19109 | 1/4" SealRight Str. x 1/4" male fl. |
| 19208 | 1/4" SealRight 45° x 1/4" male fl. |
| 19209 | 1/4" SealRight 90° x 1/4" male fl. |
| 19100 | Set of 19109 and 19209 |
| 19117 | 1/4" SealRight Str. x 3/8" male fl. |
| 19217 | 1/4" SealRight 90° x 3/8" male fl. |
| 19128 | 1/4" SealRight Str. x 1/8" fe. FPT |
| 19129 | 1/4" SealRight Str. x 1/4" fe. FPT |
| 19169 | Acme 1/2" SealRight x 1/2" Acme |
| 19163 | Acme 1/2" SealRight x 1/4" male fl. |




YELLOW JACKET® QUICK COUPLERS (Schrader core in male end)



All couplers have Schrader cores in male flare end. Female coupler end has deep knurling for easy handling. Patented CH14 "Adjust-a-valve" opener in all 1/4" female ends.

| UPC# | Description | |
|-------------------------|--------------------------------|--|
| | Straight Quick Couplers | |
| 19171 | 1/4" female QC x 1/4" male fl. | |
| 19172 | 3/8" female QC x 1/4" male fl. | |
| 90° Bend Quick Couplers | | |
| 19191 | 1/4" female QC x 1/4" male fl. | |
| 19192 | 3/8" female QC x 1/4" male fl. | |

YELLOW JACKET (QC) QUICK COUPLERS - expanded line



All couplers in our expanded line are manufactured full size with deep knurling for easy handling. The line also includes couplers with such special features as –

• Patented CH14 "Adjust-a-valve" opener in all 1/4" female ends.

Acme conversion couplers are available to aid in recovery where recovery tank has incompatible threads. Also used to convert R-134a refrigerant

| UPC# Description | |
|--|-----------------------------------|
| Gauge Quick Couplers with CH14 adjustable valve opener | |
| 19110 | 1/4" female QC x 1/8" fe. NPT |
| 19210 | 1/4" female QC 90° x 1/8" fe. NPT |

| UPC# | Description |
|--------|--|
| | Straight Quick Couplers |
| 19125 | 1/8" female QC x 1/4" male fl. (Ford) |
| 19120 | 3/16" female QC x 1/4" male fl. (GM) |
| 19101 | 1/4" female QC x 1/4" male fl. |
| 19102 | 1/4" female QC x 3/8" male fl. |
| 19111 | 1/4" fe. QC Str. x 1/8" male NPT |
| 19116 | 1/4" fe. QC Str. x 1/4" male NPT |
| 19118 | 1/4" fe. QC Str. x 1/4" fe. NPT |
| 19103 | 3/8" fe. QC x 3/8" male fl. |
| 19104 | 3/8" fe. QC x 1/4" male fl. |
| 19115 | 1/2" female QC x 3/8" male fl. |
| 19114 | 3/8" female QC x 1/2" male fl. |
| | 90° Quick Couplers |
| 19220 | 3/16" fe. QC 90° x 1/4" male fl. |
| 19201 | 1/4" female QC 90° x 1/4" male fl. |
| 19202 | 1/4" female QC 90° x 3/8" male fl. |
| 19203 | 3/8" female QC 90° x 3/8" male fl. |
| 19214 | 3/8" female QC 90° x 1/2" male fl. |
| R-410A | couplers - 45° - with schrader valve |
| 19173 | 5/16" fe. QC x 1/4" m. fl. w/Schrader |
| 19174 | 1/4" fe. QC x 5/16" m. fl. w/Schrader |
| ACME | 1/2" Couplers - Auto Straight |
| 19161 | 1/4" fe. QC x 1/2" male Acme |
| 19162 | 1/4" fe. hex x 1/2" male Acme for permanent applications |
| 19166 | 1/2" Acme male x 1/2" Acme fe. |
| 19165 | 1/2" Acme female x 1/4" male fl. |
| 19168 | 1/2" Acme female x 1/8" male NPT |
| 19158 | 1/2" Acme female x 14mm male |
| | 35 |

AUTOMOTIVE R-134a A/C COUPLERS - PREMIUM



Couplers interface with R-134a service ports. 14mm female thread or 1/4" and 3/8" male flare available.

- · Quick, easy connect/disconnect.
- Control valve for access to systems even at working pressures.

- Integral safety sleeve holds coupler securely to service port.
- · Highest flow characteristics.
- Low profile for tight applications.

| UPC# | Description |
|-------|---------------------------------------|
| 41301 | Chrome hi side x 14mm R-134a couplers |
| 41302 | Chrome lo side x 14mm R-134a couplers |
| 41327 | Hi side x 3/8" m.fl., R-134a couplers |
| 41328 | Lo side x 3/8" m.fl., R-134a couplers |
| 41337 | Hi side x 1/4" m.fl., R-134a couplers |
| 41338 | Lo side x 1/4" m.fl., R-134a couplers |
| 41300 | "O"-ring kit for above |
| 19157 | 14mm Male x 1/4" male fl. |
| 19034 | "O"-ring for 19157 |

VACUUM PUMP ADAPTER



Convert a 3/8" or 1/2" vacuum pump intake into R-12 and R-134a compatible fittings.

| UPC# | Description |
|-------|---|
| 36018 | 1/2" pump adapter with 1/4" flare and 1/2" Acme male fittings |
| 36019 | 3/8" pump adapter with 1/4" flare and 1/2" Acme male fittings |

AUTOMOTIVE R-134a A/C COUPLERS — ECONOMY



A basic coupler to snap onto R-134a service parts. Instant flow. Convert your R-12 hoses for R-134a service.

| UPC# | Description |
|-------|-------------------------------|
| 41318 | Lo side coupler w/ 1/4" flare |
| 41317 | Hi side coupler w/ 1/4" flare |


PUMP INTAKE FITTING ADAPTER



Reducing adapters for intakes on SuperEvac™ and other pumps.

| UPC# | Description |
|-------|-------------------------------------|
| 19130 | 3/8" fe. fl. x 1/4" m. fl. adapter |
| 19131 | 1/2" fe. fl. x 3/8" m. fl. adapter |
| 19132 | 1/2" fe. fl. x 1/4" m. fl. adapter |
| 19160 | 1/2" fe. fl. x 1/2" m. Acme adapter |
| 19133 | 3/8" fe. fl. x 1/2" m. fl. adapter |

AUTOMOTIVE A/C FITTINGS COUPLERS



Adapter fitting designed to work with 1/2" Acme 14 mm threads.

| UPC# | Description | |
|-------|---|--|
| 19157 | 14 mm M. x 1/4" male fl. | |
| 19156 | 14 mm M. x 3/8" male fl. | |
| 19161 | 1/2" Acme M. x 1/4" fe. fl. | |
| 19165 | 1/2" Acme Fe. x 1/4" male fl. | |
| 19158 | 1/2" Acme Fe. x 14mm male | |
| 19162 | 1/2" Acme M. x 1/4" fe. fl. Hex | |
| 19168 | 1/2" Acme Fe. x 1/8" male pipe | |
| 19169 | 1/2" Acme M. x 1/2" Acme SealRight | |
| 19163 | 1/2" Acme SealRight x 1/4" M. fl. | |
| 19166 | 1/2" Acme Fe. x 1/2" Acme male | |
| 40265 | 1/2" Acme M. x 1/8" MPT Half Union | |
| 19142 | 1/2" Acme Union | |
| 19153 | 1/2" Acme Fe Hex x 13mm R-134a low side male for a/c system not shown | |

ADD-A-HOSE COUPLERS UNIONS



For recovery, many service professionals use longer hoses.

Add-a-hose couplers easily connect hoses to the length desired.

| UPC# | Male flare | UPC# | Male flare |
|-------|------------|-------|------------|
| 19143 | 3/16" | 19150 | 5/8" |
| 19144 | 1/4" | 19152 | 3/4" |
| 19146 | 3/8" | 19142 | Acme 1/2" |
| 19148 | 1/2" | _ | ı |

AUTOMOTIVE RETROFIT ACCESSORY TOOLS

Valve core removers/installers -



36270 Double-ended universal valve core remover/installer for easy

replacement of standard and GM R-12 large bore valve cores.

36271 R-134a universal large bore core remover/installer.

36015 R-12 port repair reamer/threader recuts stripped 1/8", 3/16", and 1/4" R-12 service ports.

36265 R-134a reamer for service ports

36015

deburrs and chamfers in one motion, eliminating sharp edges that can damage coupler "O"-rings.



| UPC # Description | | Description |
|-------------------|-------|--|
| | 36270 | Universal valve core remover/installer |
| | 36271 | R-134a universal large bore core remover/installer |
| | 36015 | R-12 port repair reamer/threader |
| | 36265 | R-134a reamer for service ports |