

GPH14H

PACKAGED HEAT PUMP UP TO 14 SEER / 2 TO 5 TONS

SUBMITTAL DATA FORM

Job Name		
Location		
Purchaser		
Order No.		
Engineer		
Unit No.		
Model No.		
Unit Designation		
Performance Data		
		英 五

Standard Features

- Energy-efficient compressor with internal relief valve
- EEM blower motor
- Quiet horizontal discharge
- Copper tube/aluminum fin coil
- Totally enclosed, permanently lubricated condenser fan motor
- Fully charged system
- Electric heat kit available as a field-installed option
- AHRI Certified; ETL Listed

Cabinet Features

- Heavy-gauge galvanized-steel cabinet with attractive Architectural Gray powder-paint finish
- Fully insulated blower compartment with convenient access panels
- Louvered condenser coil protection
- One footprint; three heights













^{*} Complete warranty details available from your local dealer or at www.goodmanmfg.com. To receive the 10-Year Parts Limited Warranty, online registration must be completed within 60 days of installation. Online registration is not required in California or Québec.

Job Name Location

PERFORMANCE DATA FOR SPLIT SYSTEM

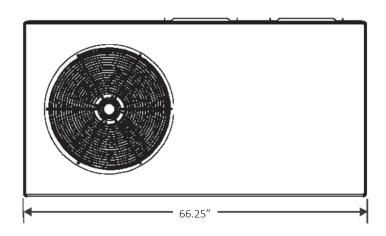
Cooling Performance				
Total Capacity		. MBH		
Sensible Capacity		. MBH		
Outdoor Design TMP		. ºF DB/WB		
Air Temp entering				
Evaporator Coil		. ºF		
Power Input Required		. kW		
(less blower motor)				
Heating Performance				
Total Heating Capacity		. kW		
		BTU/h		

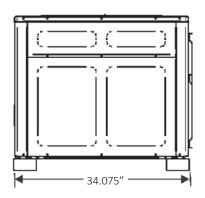
Supply Air Blower Performance			
Total Supply Air	_ CFM		
Ext. Static Pressure	_ IWG		
Blower Speed	_ RPM		
Power Output Required	_ BHP		
Motor Ratings	_ HP		
Power Input Required	_ kW		
Electrical Data			
Power Supply			
Total Unit Amps			
Max Overcurrent Device:			
Fuse Breaker Amps			

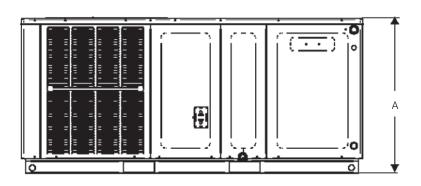
NOTES

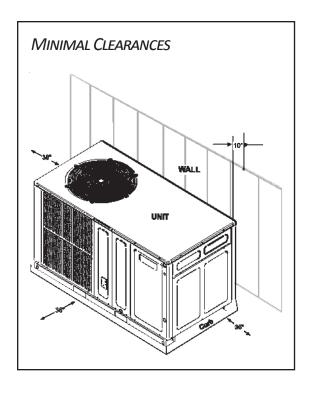
Job Name Location

DIMENSIONS









Monri	DIMENSIONS		CHASSIS	
MODEL	W"	D"	H"	Size
GPH1424H41**	66	34	30	Small
GPH1430H41**	66	34	30	Small
GPH1436H41**	66	34	35	Medium
GPH1442H41**	66	34	35	Medium
GPH1448H41**	66	34	38¾	Large
GPH1448H41E*	66	34	35	Medium
GPH1460H41**	66	34	38¾	Large

Job Name Location

ACCESSORIES

Accessory	ITEM NUMBER		
DESCRIPTION	SMALL CHASSIS	MEDIUM/LARGE CHASSIS	٧
Downflow Economizer	PCE101	PCE102/103	
Downflow Plenum Kit	PCP101	PCP102/103	
Downflow Plenum Kit (R-8)	PCP101 R8	PCP102 R8 /103 RB	
Elbow Flashing w/ R-8 Liner	PCEF101	PCEF102/103	
Emergency Heat Relay	OT/EHR18-60	OT/EHR18-60	
External Horizontal Filter Rack	GPGHFR101	GPGHFR102/103	
Horizontal Economizer	DHZECNJPGCHM	DHZECNJPGCHL	
Manual Damper	PCMD101	PCMD102/103	
Horizontal Manual Damper	PCMDH101	PCMDH102/103	
Motorized Damper	PCMDM101	PCMDM102/103	
Outdoor Thermostat w/ Lockout Stat	OT18-60A	OT18-60A	
Roof Curb	PCCP101	PCCP102/103	
Square to Round	SQRPC101	SQRPC102/103	
Square to Round for Horizontal Application	SQRPCH101	SQRPCH102/103	

SINGLE-POINT KIT ACCESSORY KITS

Select the single-point kit accessory based on the unit model.

Model	SINGLE-POINT KIT
GPH1424H41C*	SPK-30
GPH1430H41C*	SPK-35
GPH1436H41C*	SPK-40
GPH1442H41C*	SPK-40
GPH1448H41C*	SPK-50
GPH1460H41C*	SPK-60

Model	SINGLE-POINT KIT
GPH1424H41D*	SPK-30
GPH1430H41D*	SPK-35
GPH1436H41D*	SPK-40
GPH1442H41D*	SPK-45
GPH1448H41D*	SPK-50
GPH1460H41D*	SPK-60